
Tables » Dining Height Tables



Collection: Sorrento

Designed by: Botton + Gardiner

Tables » Dining Height Tables





Duraslat™ XG Ravine

Core Powder-Coat

White Satin



Duraslat™ XG Cave



Duraslat™ XG Alcove



Duraslat™ XG Boulder



Duraslat™ XG Dune



Core Powder-Coat Black Satin



Core Powder-Coat Charcoal Satin



Core Powder-Coat Palladium Silver Satin



Core Powder-Coat Matt Black Matt



Solid Powder-Coat Coffee Satin



Solid Powder-Coat Cove Satin



Solid Powder-Coat Monument Matt



Solid Powder-Coat Medium Bronze Kinetic Flat



Core Powder-Coat

Pearl White Gloss

Textured Powder-Coat Core Ten Textured Metallic




Textured Powder-Coat Asteroid Textured Metallic




Textured Powder-Coat Bass Textured Metallic



Textured Powder-Coat Textura Black



Textured Powder-Coat Textura



Textured Powder-Coat Textura White



Signature Powder-Coat Deep Ocean



Coat Wedgewood



Signature Powder-Coat Mangrove Satin

Tables » Dining Height Tables



Tables » Dining Height Tables



Modern indoor table with contrasting finishes, folded forms. Hardwood battens, optional cushion, and aluminium frame in 27 powder-coat finishes.

Description

Inspired by the Italian love of modern design, the Sorrento table is ideal for a variety of indoor spaces. The contrasting finishes, folded forms, and modular table design combine to create public spaces that draw the eye and challenge the status quo. The frame features a striking asymmetrical cut-out design that is visible from all directions adding to the unique visual aesthetics of the table. Finishes include hardwood battens, an optional fixed cushion and an aluminium frame in 27 powder-coat finishes.

Made In	Australia
Dimensions	1800mmW x 725mmD x 740mmH
Batten Type	Hardwood Lacquered Victorian Ash Duraslat™ XG Ravine, Cave, Alcove, Boulder, Dune
Frame	Powder-coated aluminium with the Windows perforated pattern.

Tables » Dining Height Tables

Powder Coat

Core White (satin), Black (satin), Charcoal (satin), Palladium Silver (satin), Matt

Black (matt), Pearl White (gloss)

Solid

Coffee (satin), Cove (satin), Monument (matt), Medium Bronze Kinetic

Textured

Core Ten (textured metallic), Asteroid (textured metallic), Bass (textured metallic), Textura Black (textured), Textura Monument (textured), Textura

White (textured)

Signature

Deep Ocean (satin), Wedgewood (satin), Mangrove (satin), Territory Red

(matt), Claypot (satin), Paperbark (satin)

Bondi Blue (gloss), Leaf (satin), Sensation (gloss), Lobster (satin),

Moonlight (satin)

Fabric Amount Required

Fabric required: 2.0m based on one plain fabric, 137cm wide.

Sustainability

Certified Hardwood

All hardwood is sourced from sustainable forests certified by the

Program for the Endorsement of Forest Certification (PEFC), the world's

largest forestry certification system.

Recycled Materials

We locally source our aluminium. It means we know it uses recycled

content and is 100% recyclable.

Duraslat™ XG is made from 90% of recycled hardwood fibres and

reclaimed plastic materials, which reduces demand for virgin materials.

Low Pollutants

Our powder-coating process doesn't emit Volatile Organic Compounds

(VOCs) and has Environmental Product Declarations (EPDs).

5-year warranty. View the warranty for more details. Warranty

Lead Time 6-8 weeks

Assembly & Delivery Shipped fully assembled on pallets.

Loose or surface fixed by others. Anchors not included. Fixing Detail

Tables » Dining Height Tables

How to Specify Select your frame colour

Select your fixing - surface fixed or freestanding

Care Instructions

<u>Hardwood</u>

Cleaning

Remove any loose surface deposits with a soft bristled brush and wipe down with fresh water and a non-abrasive cloth.

Oiling

Oiling of timber will postpone natural greying, repel moisture, improve mould resistance, help maintain a smooth surface texture and enhance the grain and colour.

To maintain, lightly sand rough areas of timber and brush on one coat of timber decking oil every 6 months or as required.

Powder-Coat

Cleaning

Carefully remove any loose surface deposits with a wet sponge or soft bristled brush.

Use a soft (non-abrasive) cloth or brush and a diluted solution of mild detergent and warm water.

Ensure surfaces are thoroughly rinsed with clean fresh water after cleaning to remove all residues.

Never use thinners, abrasive cleaning agents, alcohol-based, acid or alkali cleaning agents.