Bins » Bin Housings



Collections: Essentials

Designed By: Botton + Gardiner







Shelly Bin Recycling Limiter



Shelly Bin General Waste Close



Shelly Bin Side By Side Recycling Limiter Set



Shelly Bin General Waste Limiter Spotted Gum





Shelly Bin Recycling Waste Limiter Spotted Gum



Shelly Bin General Waste Limiter Spotted Gum



Shelly Bin Signage Detail



Shelly Bin Limiter Detail





Shelly Bin Recycling Limiter



Shelly Bin Signage Detail General Waste

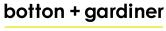


Shelly Bin General Waste Chute Detail



Shelly Bin General Waste







Shelly Bin General Waste Limiter Detail



Shelly Bin General Waste Limiter Signage Detail



Shelly Bin General Waste Limiter



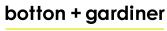
Bins » Bin Housings

Shelly Single Bin Housing 120L pairs offering a streamlined, cost-effective waste solution for public and commercial spaces.

Description	Shelly Single Bin Housing 120L delivers a streamlined waste solution with thoughtful design and fast lead times. Crafted to house a single 120L wheelie bin, Shelly blends durability with practicality—featuring a durable 3mm pre-galvanized steel body and 2mm doors and back for long-term performance. Optional chute and signage on both sides provide a clear, user-friendly interface, while standard dual-sided limiters support effective waste separation.
	A price-conscious option that doesn't compromise on form or function, Shelly is ideal for public spaces, schools, and commercial settings. With a focus on reducing material waste and sharing modular components, it supports fast refurbishments and shortens lead times to just 1-2 weeks for essential collection powder coat colours.
	Customise with limiter and waste stream options.
	Shelly Single Bin Housing in select finishes is part of b+g's Essential Collection delivering favourable pricing and leadtimes.
	Select from Alugrain in Spotted Gum finish and core powder coat colours to qualify.
How to Specify	1. Powder-coat colour - see range 2. Signage - Small
	No perforation offered for this product
Sustainability	Recycled Materials
	We locally source our steel. It means we know it uses recycled content and is 100% recyclable.
	Low Pollutants
	Our powder-coating process doesn't emit Volatile Organic Compounds (VOCs) and has Environmental Product Declarations (EPDs).
Material	Galvanised Steel



Powder Coat	Core (Essentials Collection Finish)
	White (satin), Black (satin), Charcoal (satin), Textura Monument (textured), Palladium Silver (satin), Matt Black (matt), Pearl White (gloss)
	Solid
	Coffee (satin), Cove (satin), Monument (matt), Medium Bronze Kinetic (flat)
	Textured
	Core Ten (textured metallic), Asteroid (textured metallic), Bass (textured metallic), Textura Black (textured), Textura White (textured)
	Signature
	Deep Ocean (satin), Wedgewood (satin), Mangrove (satin), Territory Red (matt), Claypot (satin), Paperbark (satin)
	Bold
	Bondi Blue (gloss), Leaf (satin), Sensation (gloss), Lobster (satin), Moonlight (satin)
Dimensions	580mm w x 595mm d x 1180mm h
Capacity	120 L
Batten Type	No Battens
Frame	Base - galvanised steel, powder coated
Weight	70kg



Bins » Bin Housings

Signage	Adding signage to a commercial bin offers several benefits that enhance both functionality and user experience. Signage clearly communicates the purpose of each bin, such as general waste, recycling, or organics, helping users quickly identify the correct bin for their waste as can be used to educate users about what materials are recycled or compostable, fostering a culture of sustainability.
	Botton + Gardner designed options to better serve aesthetics and improve waste segregation with a stainless steel powder-coated screen enhancing the icons and defined lines available in small and large sizes.
	Please see below our recommendations for this collection:
	Bold Powder-Coat Colours
	General Waste: Lobster Recycling: Moonlight Organics: Leaf
	<u>Signature Powder-Coat Colours:</u>
	General Waste: Territory Red Recycling: Paperbark Organics: Mangrove
Made In	Australia
Lead Time	Essential Collection Finishes 1-2 weeks All Other Finishes 4-6 weeks
Assembly & Delivery	Shipped fully assembled on pallets.
Fixing Detail	All Shelly Bins require floor fixing (anchors not included). Surface Fixed by others.
Care Instructions	Powder-Coat Carefully remove any loose surface deposits with a wet sponge or soft bristled brush.
	Use a soft (non-abrasive) cloth or brush and a diluted solution of mild detergent and warm water.
	Ensure surfaces are thoroughly rinsed with clean fresh water after cleaning to remove all residues.
	Never use thinners, abrasive cleaning agents, alcohol-based, acid or alkali cleaning agents.

PUBLIC SPACE FURNITURE

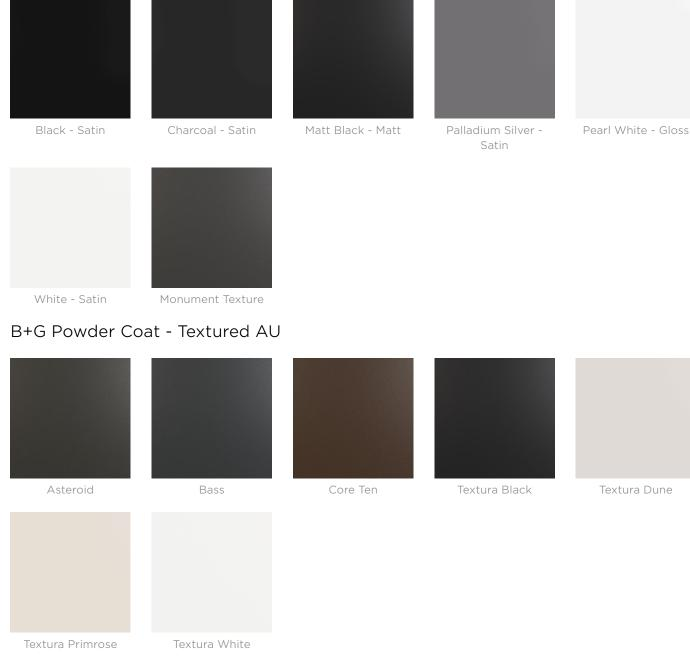
Warranty	5 year warranty Indoor & undercover usage (>1km radius from shoreline) 2 year Warranty Outdoor (+1km from shoreline)
Customisable	The Botton + Gardiner range is customisable to your project. Please get in touch with your local contact or call 1300 762 701 for details.



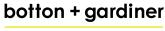
Bins » Bin Housings

Colour & Finish Options


B+G Powder Coat - Core AU



B+G Powder Coat - Solid AU



Bins » Bin Housings



Wedgewood - Satin

B+G Powder Coat - Bold AU





