
Bins » Bin Stations




Designed By: **Botton + Gardiner** Applications: **Indoor**

botton + gardiner

Bins » Bin Stations



Stainless Steel



Satin Polished





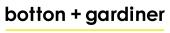
Double bin station with tray return. 120L capacity. Stainless steel frame. Laminate, v-groove compact laminate options.

Description	Whitehaven Bin Station Double is a trusted solution for dual-stream waste collection in busy food courts and public dining areas. With a robust stainless-steel frame designed to withstand trolley impact and frequent use, it's built to perform in high-traffic commercial spaces.
	Also available in Single and Triple configurations, the Whitehaven Double balances function and form while supporting streamlined waste separation. Choose from durable laminate or v-groove compact laminate finishes, with the option to include a cleaner's storage cupboard for added practicality.
How to Specify	Select your panel finish - laminate or V-groove compact
Sustainability	Certified Materials We use laminates that carry internationally recognised Environmental Product Declarations (EPDs).
	Recycled Materials We locally source our steel. It means we know it uses recycled content and is 100% recyclable.
	Low Pollutants Our powder-coating process doesn't emit Volatile Organic Compounds (VOCs) and has Environmental Product Declarations (EPDs).
Material	Options:
	Flap
	Stainless steel, satin polished
	Frame
	Stainless steel, satin polished
	Body
	Compact laminate or laminate
Dimensions	120L
	Double 1170mmW x 690mmD x 1330mmH



Bins » Bin Stations

Capacity	120L Double 2 x 120L wheelie bins - included
Signage	Etch & Fill Signage options.
	Engraved enamel filled signage is included on units with the garbage or recycling limiter panels for sorting at point of disposal, saving time and cost.
	Optional vinyl decals can be added to the open chute on request.
Made In	Australia
Lead Time	6-8 weeks
Assembly & Delivery	Due to their weight, double Whitehaven bins will require a forklift to receive delivery of goods.
Fixing Detail	Surface fixed by others. Anchors not included.



Bins » Bin Stations

Care Instructions	Laminates Laminex [®] A damp cloth will remove spills and greasy spots. Rub with a clean dry cloth to bring back brightness. Occasionally clean with mild dishwashing detergent. To remove heavy build-up of dirt use cleaners such as Mr Muscle, Windex or Ajax Spray n Wipe spray cleaners.
	Do not use strongly acidic, alkaline cleaners or bleach for normal cleaning as these might etch the surface.
	<u>Stainless Steel</u> Wash the surface regularly using warm water containing soap or mild detergents and rinse the surface with fresh water after cleaning.
	When polishing the surface with a soft dry cloth to ensure all moisture is removed, follow the direction of the grain finish.
	Use a brush or soft damp cloth to remove loose deposits. Use a cream cleanser and soft cloth for difficult deposits.
	Use "Star Brite Rust Stain Remover" to remove tea staining and "Star Brite Chrome & Stainless Steel Polish" to protect the surface after cleaning.
	Never use cleaners containing harsh abrasives or high bleach contents. Prolonged contact with chlorine-based cleaners will cause surface pitting, which cannot be repaired.
	Never use abrasive materials such as scouring pads, steel wool or metallic scrapers.
	For stubborn stains or where "deep cleaning" is required, a mild abrasive cleaner or rust remover may be required.
Warranty	5-year warranty. View the <u>warranty</u> for more details.
Additional Comments	Heavy duty SHS steel frame ensures Whitehaven will stand the test of time in heavy duty environments.
	D handles for easy opening with commercial strength magnetic catches.
	Heavy duty butt hinges will keep your doors level and issue free throughout the life of the bin



Bins » Bin Stations

Colour & Finish Options

bottongardiner.com.au 1300 762 701 | info@bottongardiner.com.au

